

Utilization of Lime Derived From Mussel Freshwater Shells (*Pilsbryoconcha exilis*) to Increase Swamp Water pH For Catfish (*Pangasius sp.*) culture

Dade Jubaedah^{1,*}, Marsi², Marini Wijayanti¹, Fifi Jayanti Putri¹

¹Study Program of Aquaculture, Agriculture Faculty, Universitas Sriwijaya ²Study Program of Soil Science, Agriculture Faculty, Universitas Sriwijaya *Corresponding Author: dadejubaedah@fp.unsri.c.id

Article history			
Received	Received in revised form	Accepted	Available online
12 October 2018	1 August 2019	30 August 2019	31 August 2019

Abstract: The water pH of swamp land is generally low (below 4) and becomes a constraint in catfish culture that requires pH 6.5-8.5. In this current study, the low pH value of water was overcome by liming using lime produced from the mussel freshwater shells. The purposes of this study were to determine the best dosage of lime derived from mussel freshwater shells to increase the pH of swamp water, as well as its effect on the survival rate and growth of catfish fingerlings. This study used Completely Randomized Design (CRD) with 5 treatments and 3 replications. The treatments used were the different dosages of lime derived from mussel freshwater shells (P1=4,000, P2=5,000, P3=6,000, P4=7,000 kg/ha equivalent CaO) and calcite (CaCO₃) as control (P5= 6,000 kg/ha equivalent CaO). The result showed that P4 was the best treatment according to data of swamp water pH increased from 3.4 to 8.23, soil pH increased from 3.4 to 8.22, survival rate (100%), absolute growth of weight (56.59 g) and length (13.37 cm)

Keywords: lime, mussel freshwater shells, pH, soil, water,

Abstrak (Indonesian): Lahan rawa lebak umumnya memiliki pH air rendah (di bawah 4). Faktor inilah yang menjadi kendala dalam budidaya ikan patin yang membutuhkan pH 6,5-8,5. Upaya dalam mengatasi rendahnya nilai pH yaitu dengan dilakukan proses pengapuran menggunakan bahan alternatif berupa cangkang kijing. Tujuan penelitian ini adalah mengetahui dosis terbaik kapur yang berasal dari cangkang kijing untuk meningkatkan pH air rawa, pengaruhnya terhadap kelangsungan hidup dan pertumbuhan benih ikan patin. Penelitian ini menggunakan Rancangan Acak Lengkap (RAL) dengan 5 perlakuan dan 3 ulangan. Perlakuan yang digunakan yaitu perbedaan dosis kapur cangkang kijing (P1=4.000, P2=5.000, P3=6.000, P4=7.000) kg/ha setara CaO dan kalsit (CaCO₃) sebagai kontrol (P5 =6.000) kg/ha setara CaO. Hasil penelitian menunjukkan P4 merupakan perlakuan terbaik yang mampu meningkatkan pH air rawa dari 3,4 menjadi 8,23; pH tanah dari 3,4 menjadi 8,22 dan menghasilkan kelangsungan hidup 100%, pertumbuhan bobot mutlak 56,59 g, dan pertumbuhan panjang mutlak 13,37 cm. *Kata kunci: kapur, cangkang kijing, pH, tanah, air*

1. Introduction

Soil's and water's pH value in swamp area problem becames basic for aquaculture а development in this area. Problem with acid-base relationship in ponds ussually can be solved by liming. The liming materials most frequently used is agricultural limestone i.q. calcite(CaCO₃), dolomite $(CaMg(CO_3)_2$ or some blend of these two substances. The others are calcium hydroxide (Ca(OH)₂) and calcium oxide (CaO) [1]. Liming materials derived from domestic waste and byproduct are used as an alternative of those kind materials. The waste ashes comes from food scarp, animal waste, horticulture sewage and incinerator bottom from various locations in Japan can be used as liming agents on acid soil [2].

Based on some reseach proven that shells of *Anadara granosa* [3] and *Pomacea canaliculata* [4] have increased the soil's and water pH of catfish

ponds and another potential shells is mussel freshwater shells (*Pilsbryoconcha exilis*). Mussel freshwater shell size <90 mm and >90 mm have calcium contain 39.55% and 28.97%, respectively. Pyrolysed mussel shells are viable alternative raw material source for producing lime calcium oxide (CaO) [5]. Based on initial research, mussel frehwater shells contain CaO 60.33% and MgO 19.82% Therefore, these shells potentially used as lime materials for increase soil's and water's pH value.

2. Experimental Section

2.1. Materials

Materials that used in this research were mussel freshwater shells, calcite, catfish, soils and water's swamp. The instruments were fish ponds (1 x 1 x 1 m^3), sieve 60, 42.5 and 30 mesh, furnace, and water quality instruments. The water pH was



growth

growth

ojs.pps.unsri.ac.id and analytical

and

and

2.2.3. Experimental

Water

work.

treatments.

analysis.

2.2.4. Data Analysis

formula of NRC [7].

3. Results and Discussion

procedurs

variable

performance variables were observed in the present

performance results were statistically analyzed

according to the two-way Anova to detect if there

was any significant influence due to experimental

significant, the means were compared using Dunnett

test with P5 as control for P1, P2, P3 and P4. The 5%

significance level was adopted in all statistical

initial number of fish and mortality after the

experiment was completed. The absolute growth of

fish were determined from the mean of initial and final weight and length of fish, respectively for

absolute weight growth and length growth.

Meanwhile, feed efficiency was calculated by the

fish culture (Table 1 and 2). Based on statistical

analysis (Table 1 and 2), soil's pH in the final day of

incubation and fish culture showed that dosage 4

ton/ha and 5 ton/ha lime derived from mussel shell

(P1 and P2) was lower significant different than

calcite 6 ton/ha. In the same dosage of lime (6

ton/ha), mussel shell lime (P3) and calcite (p5) was

unsignificat difference, but higher dosage of mussel

shell lime (7 ton/ha) (P4) has highest soil's pH and

significant difference with calcite (6 ton/ha)

Soil's pH increased in the incubation time and

The fish survival rate was calculated from the

survival

survival

When the influence was at least

quality,

Water quality,

measured by using a portable pH meter. The water temperature was observed by using a digital handy thermometer. The analytical determinations of total alkalinity and total ammonia were carried out according to the guidelines presented by APHA [6]. Total ammonia was analyzed by using spectrofotometer, and alkalinity was analysed by using titration equipments.

2.2. Methods

2.2.1. Sample collection and preparation

For preparing of lime, mussel shell was colected from Belitang, Ogan Komering Ulu, South Sumatera Indonesia. The sample were washed and air-dried, then activated by burned using furnace at temperature 800°C for one hours and sieved. Swamp soils was air-dried and sieved using 10 mesh of sieve and placed on each pond with 15 cm height. Lime was spread and stirred homogeniously on soil, then incubated for 7 days at field capacity soil moisture. Soil's pH was measured daily at these times. Swamps water was filled to the ponds with 500 L volume for each ponds and equilibrated for 3 days. Waters's pH was measured daily at these times.

2.2.2. Fish Culture

Fish that was acclimated for one week, stocked to the ponds at 10 days after liming. The fish fed to satiation three times per day with artificial diet containing 30% protein. The water quality variables e.q. dissolved oxygen, ammonia and alkalinity were measured and analized every 20 days. Meanwhile, pH and temperature was measured daily. Survival and growth performace was analized in the initial and final culture.

Ta

				512	inneant unit			lia).
Table 1. Dunne	ett analysis res	sult for soil's p	H at incubatio	n time				
Treatments				Soil's p	oH at day			
	0	1	2	3	4	5	6	7
P1	5,93*	6,17*	6,45 ^{tn}	6,48*	6,65*	6,77*	6,96*	6,98*
P2	6,20*	6,51 th	6,55 ^{tn}	6,64*	6,77 ^{tn}	6,92*	$7,16^{tn}$	7,39*
P3	6,26*	6,64*	6,76*	6,79 ^{tn}	6,95*	6,98 ^{tn}	7,33*	7,63 ^{tn}
P4	6,38 ^{tn}	6,82*	6,86*	7,16*	7,22*	7,51*	7,56*	7,75*
P5	6.38	6.51	6.52	6.77	6.81	7.03	7.07	7.65
D _{0.05}	0.068	0.0481	0.0817	0.0644	0.1259	0.0924	0.0924	0.0518

*) : significant difference with control (P5), tn : unsignificant difference with control (P5)

Table 2. Dunnett analysis result for soil's and water's pH at 0, 20, 40 and 60 days fish culture

Treatment	Soil's pH at day					Water's	pH at day	
	0	20	40	60	0	20	40	60
P_1	6,98*	7,16*	7,25*	7,27*	6,85*	7,35*	7,50*	7,51*
P_2	7,49*	7,66*	7,75*	7,77*	7,26*	7,71*	7,96*	7,97*
P_3	7,63 th	8,02 ^{tn}	8,03 ^{tn}	$8,04^{tn}$	7,53 ^{tn}	8,11 ^{tn}	8,16 ^{tn}	8,18 ^{tn}
\mathbf{P}_4	7,77*	8,07*	8,17*	8,22*	7,76*	8,12 ^{tn}	8,20*	8,23*
P_5	7.67	7.98	8.03	8.07	7.52	8.06	8.15	8.16
$D_{0,05}$	0.0535	0.0666	0.025	0.0354	0.0707	0.1018	0.0263	0.0278

*) : significant difference with control (P5), tn : unsignificant difference with control (P5)



Relationship between cultural time (day) and soil's and water's pH showed that at the same dosage (6 ton/ha), mussel shell lime that was activated become CaO was increasing pH faster than calcite as common material of lime. The calcium carbonat (calcite) is a safe but slow-acting product, meanwhile the calcium oxyde fast-acting product for aquaculture liming [8]. Based on neutralizing value (NV, the relative abilities of liming materials to neutralze acidity), pure calcium carbonate is 100%. Meanwhile the NV of calcium oxide relative to the calcium carbonate standard is 179% [1].

According to equations shown in Fig. 1, the maximum pH and days after lime application to reach

ojs.pps.unsri.ac.id maximum water pH can be calculated. The maximum water pH and when it is were 7.58 at 49 days after liming, 7.95 at 48 days after liming, 8.35 at 51 days after liming, 8.32 at 53 days after liming and 8.29 at 50 days after liming, respectively for P1, P2, P3, P4 and P5. The highest maximum water pH among treatments was observed on P3 (6 ton/ha lime derived from mussel shells) with maximum pH value 8.35. This water's pH higher than calcite on the same dosage. Furthermore, based on the equations (Fig 1) and minimum water pH (6.5) for optimal growth of Pangasius sp, the next lime application should be considered after day, 109th, 118th, 130th, 148th and 128th for P1, P2, P3, P4 and P5, respectively.

Article

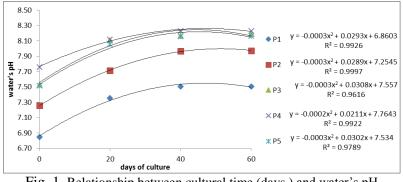


Fig. 1. Relationship between cultural time (days) and water's pH

Higher dosage of lime increases the water alkalinity (Fig. 2), eventhough at final day the alkalinity of ponds that using mussel shell lime showed unsignificant dfference with calcite (Table 3). Highest alkalinity was shown at P4 (liming with 7 ton/ha lime derived from mussel shells).

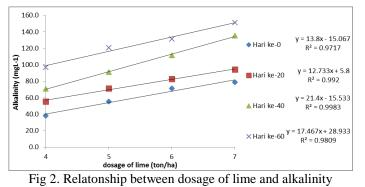


Table 2 Duppet test result for Alkelinity of water

Table 3. Dunnet test res	sult for Alkalinity of wa	ater		
Treatments	Day-0	Day-20	Day-40	Day-60
P1	38,00*	55,33*	70,67*	96,67*
P2	55,33*	71,33*	91,33*	142,67*
P3	71,33 ^{tn}	82,67 ^{tn}	111,33*	171,33*
P4	78,67*	94,00*	135,33*	202,00*
P5	68.67	79.33	99.33	157.33
$D_{0,05} D_{0,05}$	6.07	4.17	5.31	2.75

*) : significant difference with control (P5), tn : unsignificant difference with control (P5

The water temperature and dissolved oxygen (DO) of ponds (Fig 3) ranged from 27.03 to 32.17 0 C and from 5.20 to 6.77 mg L⁻¹, respectively. All treatment showed that the ammonia concentration

increased in the final day of research (day 60^{th} of culture) (Fig. 4). The water temperature and dissolved oxygen of the ponds remained within the appropriate range for normal growth of juvenile



ojs.pps.unsri.ac.id

Pangasius sp [9] ranging from 27°C up to 30°C for temperature and $> 5 \text{ mg L}^{-1}$ for dissolved Oxygen. No significant effect of lime application on dissolved oxygen at the end of rearing period was detected.

Some data of temperatures exceeded the optimal value, and there were some of data DO less than optimum range but still in tolerance range for *Pangasius sp.* culture.

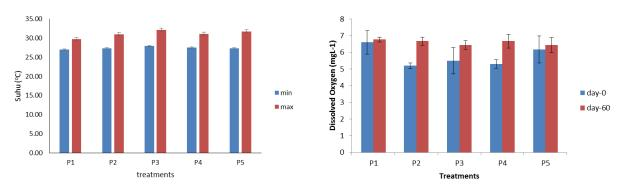


Fig. 3. Temperature (maximum and minimum) and dissolved oxygen at day-0 and day-60

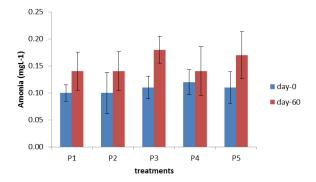


Fig. 4. Ammonia concentration in the initial (day 0 of culture) and final (day 60 of culture)

Treatments	Variable				
	Survival (%)	Absolute growth of weight (g)	Absolute growth of length (cm)		
P1	96	27.77	10.13		
P2	100	38.77	11.18		
P3	100	45.84	12.26		
P4	100	56.59	13.37		
P5	100	44.48	11.93		

Table 4. The survival, growth and feed efficiency of catfish

The survival rate for all treatments was 96-100% (Table 4). The highest absolute growth and feed efficiency was achieved on P4 (lime derived from mussel shell 7 ton/ha equivalent to CaO (Table 4). The high survival rate indicates that the water pH is within the tolerant or optimal values of pH for *Pangasius sp.* Growth. Based on Dunnett test showed that lime derived form *P. canaliculata* dosage 7 ton/ha was unsignificant different with calcite dosage 6 ton/ha to survival and absoulte growth rate.

4. Conclusion

Liming materials freshwater mussel shells has a potency to be an altenative lime for catfish

swamp ponds. In the same dosage of lime (6 ton/ha), mussel shell lime and calcite was unsignificat difference, but higher dosage of mussel shell lime (7 ton/ha) (P4) has highest soil's and water's pH (8.22 and 8.23 pH unit). The difference dosage of mussel shells and calcite has no significant difference for data of final day (day-60) of alkalinity, temperature, dissolved oxygen and ammonia. Survival rate and fish growth has no significant difference among treatments.

Acknowledgement

We would like to thank Institute for Research and Community Services, Sriwijaya University that had funded this study through Hibah Kompetitif 2017.

References

- [1] C.E. Boyd. Water Quality in Ponds for Aquaculture. Alabama, Birmingham Publishing Co, 1990, pp. 195-227.
- [2] F.S. Zhang., S. Yamasaki and M. Nanzyo. "Waste ashes for use in agricultural production : I. Liming effect, contents of plant nutrients and chemical characteristics of some metals". The Science of the Total Environment, vol. 284, pp. 215-225, 2002
- [3] D. Jubaedah, Marsi, R. R. Rizki. "Utilization of *Anadara granosa* as a Liming Materials for Swamp Fish Ponds for *Pangasius sp* Culture
- [4] D. Jubaedah, M. Wijayanti, Marsi, N. Rizaldy." Utilization of Golden Apple Snail (*Pomacea canaliculata*) shells as Liming Materials for *Pangasius sp* Culture in Swamp Fish Pond, in Proc. Sricoenv, 26-27 September 2018. https://www.e3s-

conferences.org/articles/e3sconf/abs/2018/43/co

ntents/contents.html#section_10.1051/e3sconf/2 0186801001.

- [5] A. Abeynaike, L. Wang, M.I. Jones and D.A. Patterson. "Pyrolysed powdered mussel shelss for eutrophication control : effect of particle size and powder concentration on the mechanism and extent of phosphate removal". Asia-Pacific Journal of Chemical engineering, vol. 6, pp. 231-243, Feb. 2011.
- [6] APHA (American Public Health Association).
 "Standard Methods for the Examination of Water and Wastewater, 22nd Edition".
 Washington D.C., American Water Works, 2012, 541 pp.
- [7] National Research Council (NRC)., 1977.

Nutrient Requirements of Warmwater Fishes. Washington DC: National Academy Press.

- [8] M.K.B., Nobre, F.R.D.S. Lima, F.B. Magalhaes and M.V.D. E Sa. "Alternative liming blends for fish culture". *Acta Scientiarum. Animal Sciences*, vol 36, pp. 1-11.
- [9] SNI (Standar Nasional Indonesia). Produksi benih ikan patin siam (*Pangasius hypopthalmus*) kelas benih sebar. Jakarta., 2000, pp, 1-11.

